

GX1277 12 inch Coaxial Loudspeaker





Overview

The GX1277 is a coaxial loudspeaker that provides the output capability and pattern control of a conventional premium 2-way system, but with the directional consistency and crisp transient response that only a coaxial transducer can provide. Its single-ceramic-magnet coaxial transducer and 75° x 75° horn provides effective coverage in situations where traditional 45° and 60° vertical patterns are too narrow. Its coverage pattern is particularly effective from an elevated position, and the compact enclosure's 40° trapezoidal angle allows it to be mounted near walls or ceilings with minimal effect on sight lines.

Fulcrum Acoustic's **TQ**[™] processing is an integral part of the GX1277 design. Sound, innovative acoustical design combined with state of the art digital processing leads to exceptional clarity and precise transient response, even at very high sound pressure levels. The required digital signal processing can be provided by one of many supported platforms.

The GX1277 is particularly effective in systems where targeted pattern control is desirable, and is an excellent solution for high fidelity, foreground distributed systems. Its neat appearance and familiar format facilitates acceptance by interior designers and architects. This makes it the perfect choice for houses of worship, theaters, restaurants, transportation facilities, theme parks, and more.

Performance Specifications¹

Operating Mode Single-amplified w/ DSP

Operating Range² 49 Hz to 20 kHz

Nominal Beamwidth

75° x 75°

Transducers

HF/LF: Coaxial 3.0" titanium diaphragm compression driver; 12.0" woofer, 3.0" voice coil; single ceramic magnet

Power Handling @ Nominal Impedance ³ 57 V / 400 W @ 8 Ω

Nominal Sensitivity @ Input Voltage ⁴ (whole space) 102 dB @ 2.83 V

Nominal Maximum SPL (peak / continuous) 134 dB / 128 dB

Equalized Sensitivity @ Input Voltage ⁵ 97 dB @ 2.83 V

Equalized Maximum SPL ⁶ (peak / continuous) 129 dB / 123 dB

Recommended Power Amplifier 400 W to 800 W @ 8 Ω

Physical Specifications

Connections

(2) Neutrik NL4 Speakon Pin 1+/-: Full Range Pin 2+/-: NC

Mounting / Suspension Points

(12) M10 x 1.5 eye bolt angle points, (2) M10 x 1.5 yoke points, (1) M10 x 1.5 pull back point

Dimensions / Weight See page 5

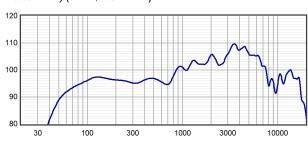
Finish

Black painted enclosure w/ matte black grille, or White painted enclosure w/ matte white grille

Options

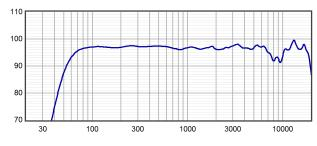
YK-GX12 yoke bracket, Terminal strip input, Custom color finish, Weather-resistant (WR) enclosure & hardware



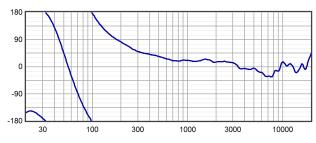


Axial Sensitivity (dB SPL, 2.83 V @ 1 m) ^{7, 8}

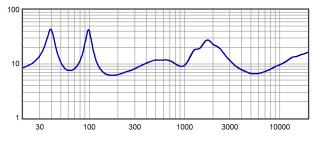
Axial Processed Response (dB)^{7,9}



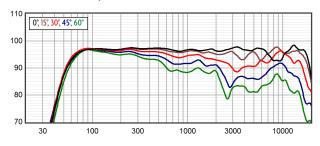
Axial Processed Phase Response (degrees)^{7, 10}



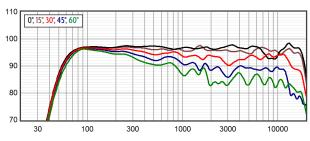
Impedance (ohms)



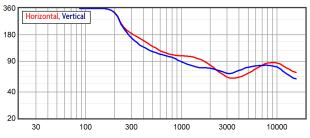
Horizontal Off Axis Response 7, 11



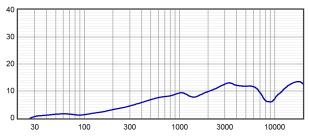
Vertical Off Axis Response^{7, 11}



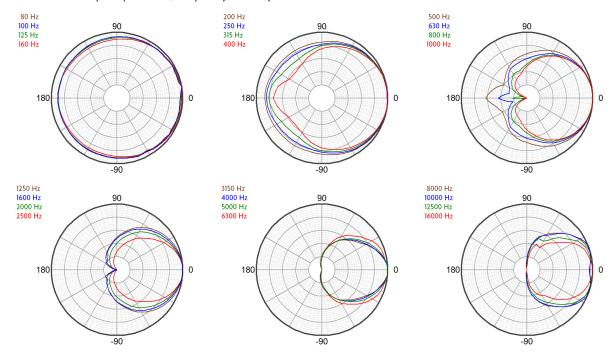






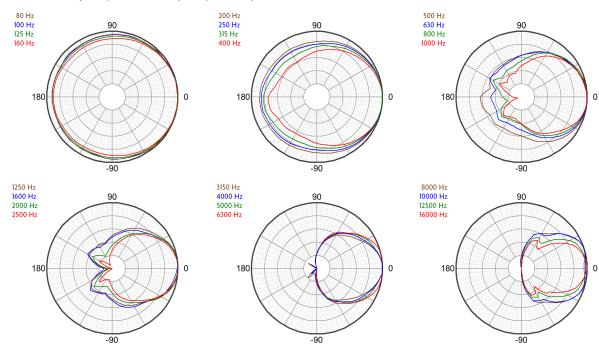






Horizontal Polar Response (30 dB Scale, 6 dB per Major Division)

Vertical Polar Response (30 dB Scale, 6 dB per Major Division)

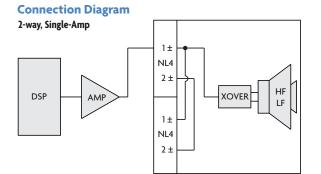




Technologies

The proprietary horns employed in the GX Series represent a modern digital-signal-processing-aware update to the traditional horn-loaded coaxial loudspeaker concept. The well-known benefits of the coaxial approach have been realized without the familiar shortcomings of historical designs. Fulcrum Acoustic's **Temporal Equalization**[®] (**TQ**[®]) digital signal processing techniques eliminate midrange colorations and high frequency harshness while producing a smooth, seamless coverage pattern through the crossover range. In fact, the coaxial transducers were designed from the ground up to take advantage of the unique capabilities of **TQ**[®].

The coaxial transducer in the GX1277 includes a 3 inch diaphragm compression driver. The large diaphragm area permits the compression driver to operate at frequencies too low for smaller



compression drivers to handle. This allows the high frequency horn to smooth the polar response of the low frequency section in the frequency range where the horn would otherwise cause shadowing. It also allows the compression driver to produce extreme sound pressure levels with an effortless sonic character.

The coaxial woofer's large radiating surface works in conjunction with the HF horn to improve directional control at the bottom of the horn's operating range, increasing directional control beyond what can be accomplished by the horn alone. The coaxial transducer's single-ceramic-magnet, dual-gap geometry not only minimizes cost and weight; it also allows very tight spacing between the compression driver and woofer voice coils. The delay between the driver outputs is thereby minimized, which allows the coaxial device to work well with a passive crossover.

Mechanical Specification Drawings

2D and 3D DWG dimensional drawings are available for download at www.fulcrum-acoustic.com/support .

Notes

¹ **Performance Specifications** All acoustic specifications rounded to nearest whole number. External DSP with Fulcrum Acoustic-provided settings is required to achieve the specified performance.

² Operating Range The frequency range within which the processed response is within 10 dB of the average.

³ Power Handling Based on the AES power handling of the transducers.

⁴ Nominal Sensitivity The 1-meter-referenced SPL produced by a 1 watt band limited pink noise signal, with no processing applied.

⁵ Equalized Sensitivity The 1-meter-referenced SPL produced when an EIA-426-B signal is applied to an equalized loudspeaker system, at a level which produces a total power of 1 watt, in sum, to the loudspeaker subsections.

⁶ Equalized Maximum SPL The 1-meter-referenced SPL produced when an EIA-426-B signal is applied to an equalized loudspeaker system, at a level which drives at least one subsection to its rated power.

⁷ **Resolution** All response graphs are subjected to 1/6 octave cepstral smoothing with a gaussian weighting function.

⁸ Axial Sensitivity The SPL plotted against frequency for a 1 watt swept sine wave, referenced to 1 m with no signal processing.

⁹ Axial Processed Response The axial magnitude response with recommended signal processing applied.

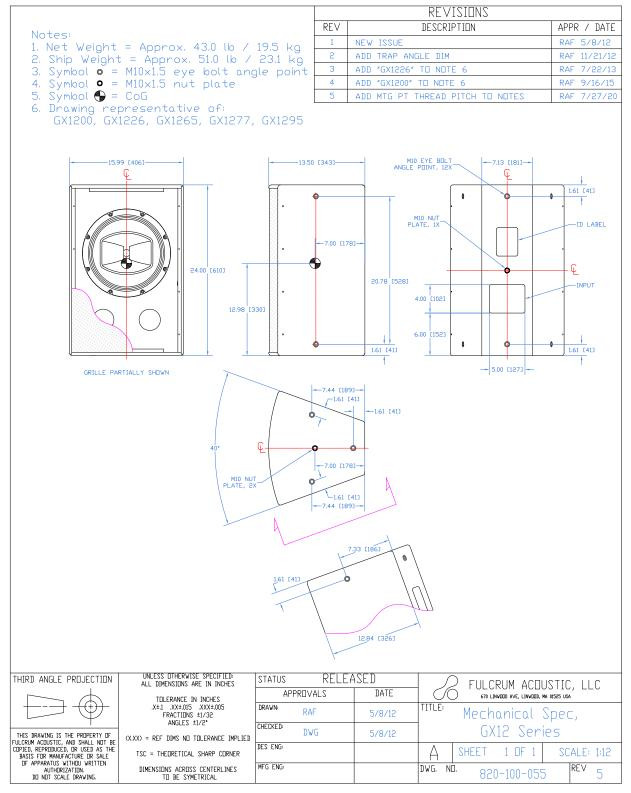
¹⁰ Axial Processed Phase Response The axial phase response with recommended signal processing applied, and latency removed.

¹¹ Horizontal / Vertical Off Axis Responses The magnitude response at various angles off axis, with recommended signal proceessing applied.

¹² Beamwidth The angle between the -6 dB points in a loudspeaker's polar response.

¹³ Directivity Index (D_i) The ratio of the on-axis sound pressure squared to the spherical average of the sound pressure squared at a particular frequency expressed in dB. To convert the directivity index to directivity factor (Q) use the formula 10^{Di/10}.

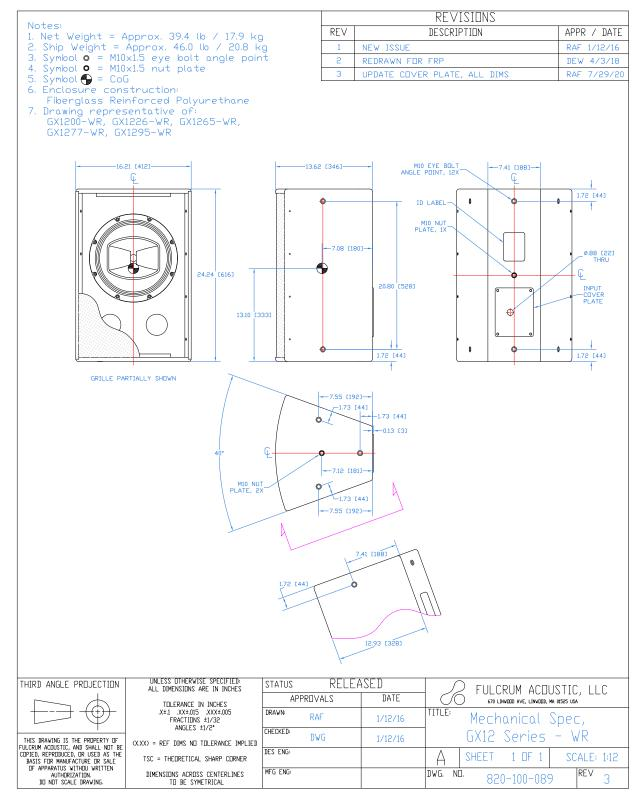




Drawing is reduced. Do not scale.



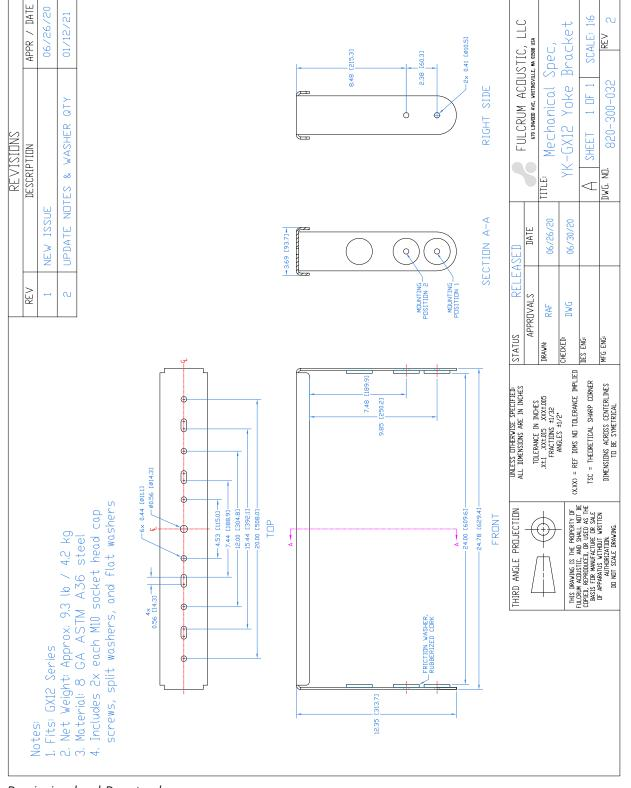
product specification, weather-resistant (WR) version



Drawing is reduced. Do not scale.



optional accessory



Drawing is reduced. Do not scale.



SCALE: 1:8

Н

SHEET

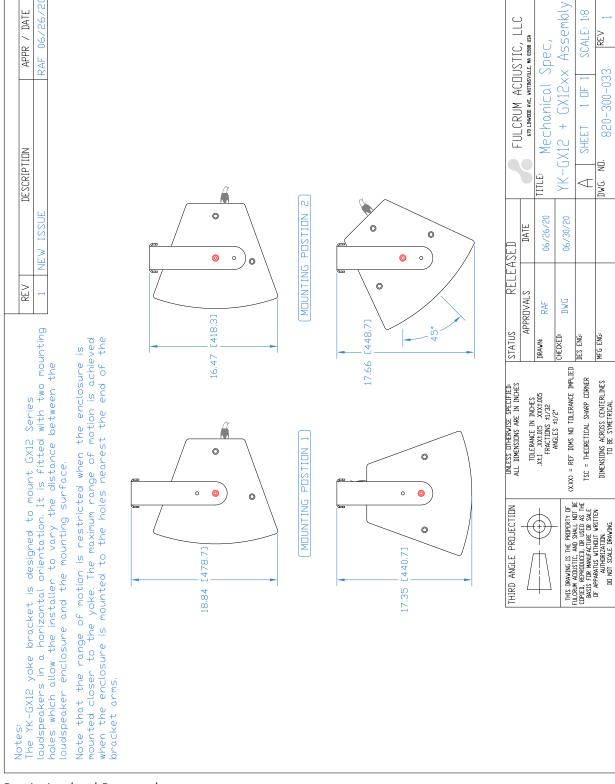
<DVG.

g

MFG ENG:

TSC = THEDRETICAL SHARP CDRNER DIMENSIONS ACROSS CENTERLINES TD BE SYMETRICAL

REV



optional accessory

Drawing is reduced. Do not scale.