

Quick Release Truss Clamp

(25 > 38 mm truss capacity)



Contents:

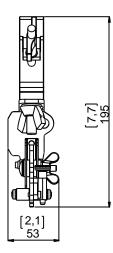
X1 (QRA)	X1	X1	X1	X1	X1	X1
		M10x30	M10	M10	~	\bigcap

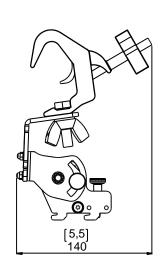
Weight: 0.75 kg / 1.65 lb

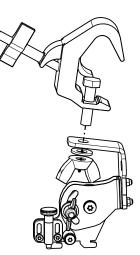


Dimensions:

Assembly:





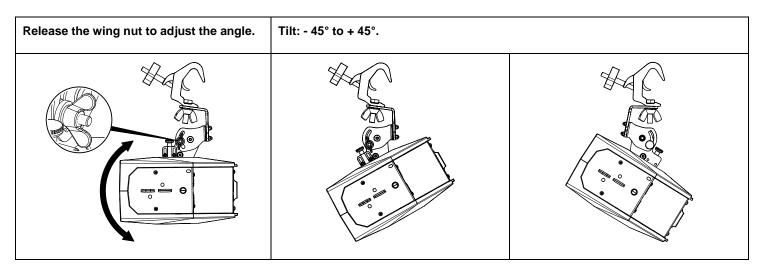


Implementation:

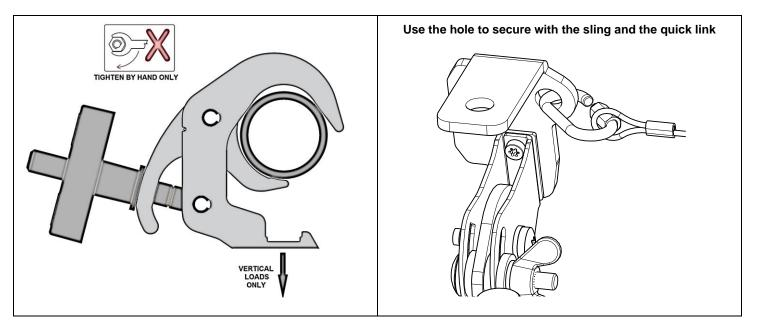
QRA can be moved in 2 different locations.	nt positions on the 5	You can find 5 locations, 2 to use horizontally and 3 vertically.		
Insert QRA and push until the I automatically.	ocking device locks	Pull up the locking device, and push QRA to remove it.		
	Les la			



Use:

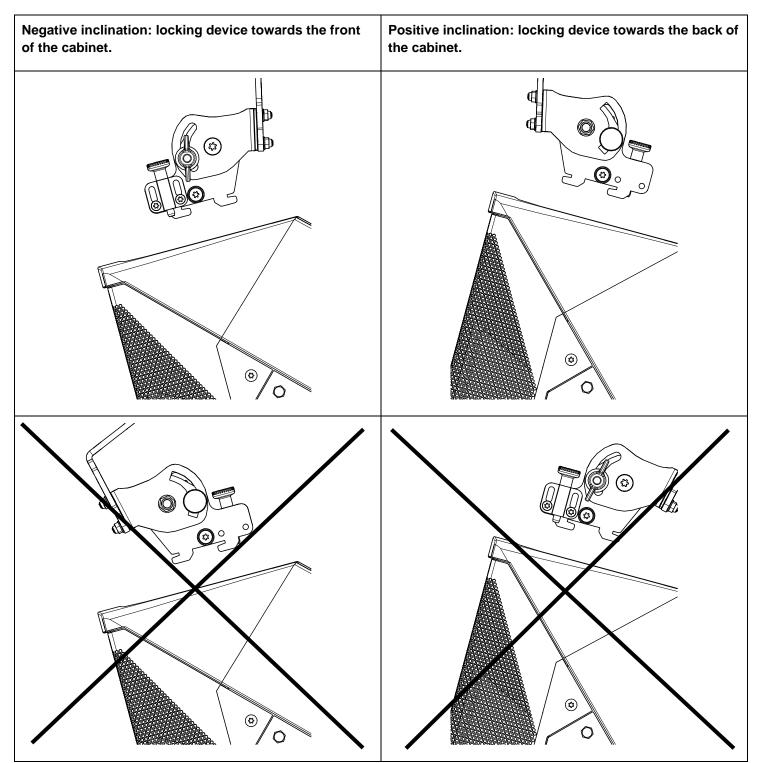


- Never exceed the Safe Working Load (SWL) shown on the clamp.
- Only use the clamp within the designed tube parameters (25-38mm).
- All clamps should be visually inspected before use. In the event of any damage, the clamp should be taken out of service and returned to an 'Approved NEXO Service Agent' for inspection.
- When used in conjunction with other accessories, care must be taken to ensure that the minimum SWL of any components is not exceeded.
- All open clamps including hook clamps should be used in a vertical orientation only.





Warning:



- NEXO cannot accept responsibility for accidents caused by any factor other than defects in this product itself.
- Please check the web site <u>www.nexo-sa.com</u> for the latest update.

